


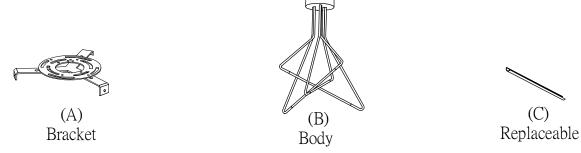
PRODUCT NAME Triad LED Semi Ceiling Mount

ITEM NUMBER: E23073-MW

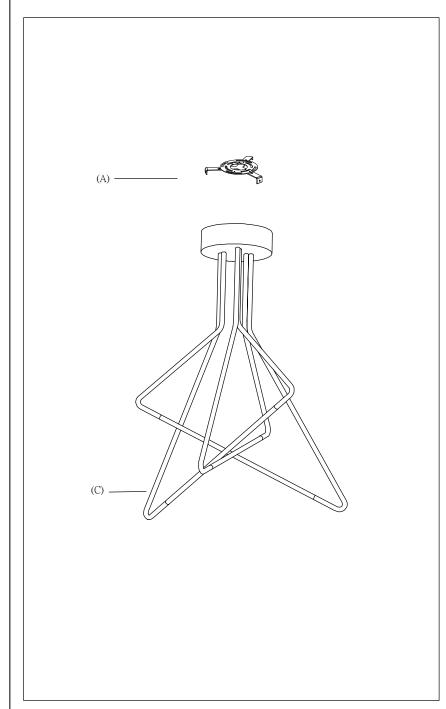
Please consult your electrician for hanging fixture and wiring.

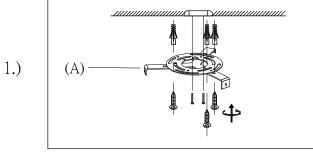


IMPORTANT: Turn off the power at the main fuse or circuit breaker box before starting installation

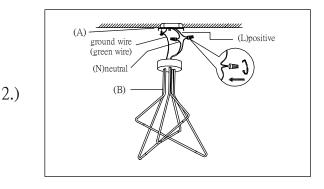


Locate all hardware & components before discarding packaging

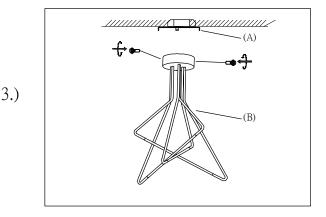




Step.1: Remove Bracket (A) from fixture and install to electrical box.



Step.2: Wire fixture to wires in outlet box. Install Green wire to Ground Screw.



Step 3:Install Body (B) to Bracket (A) and tighten screws at the ends of the canopy to secure.

Cleaning & Care:

Clean with soft cloth and a mild detergent. Do not use abrasive cleaner.

Page 2 of (2)